# Planning and the Software Lifecycle

CSCE 740 - Lecture 2 - 08/26/2015

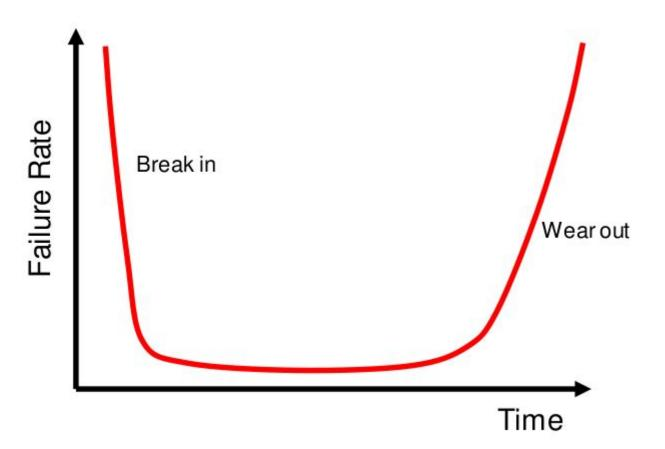
# **Today's Goals**

- Introduce software development processes
  Definitions processes and process models
- Choosing a process
  - AKA: planning and risk management
- Discuss the Waterfall Model

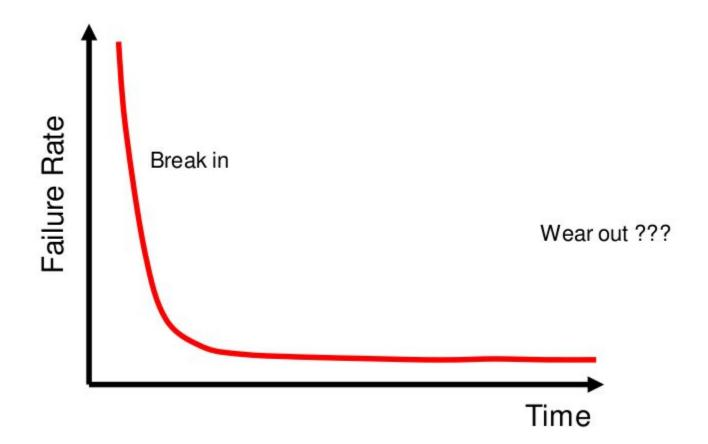
# **Development is %S##% Hard**

- Complexity
  - More complex than a skyscraper.
- Changeability
  - Software is "easy" to change.
- Invisibility
  - We cannot see the progress of development.
- Conformity
  - Software must be molded to fit external constraints.

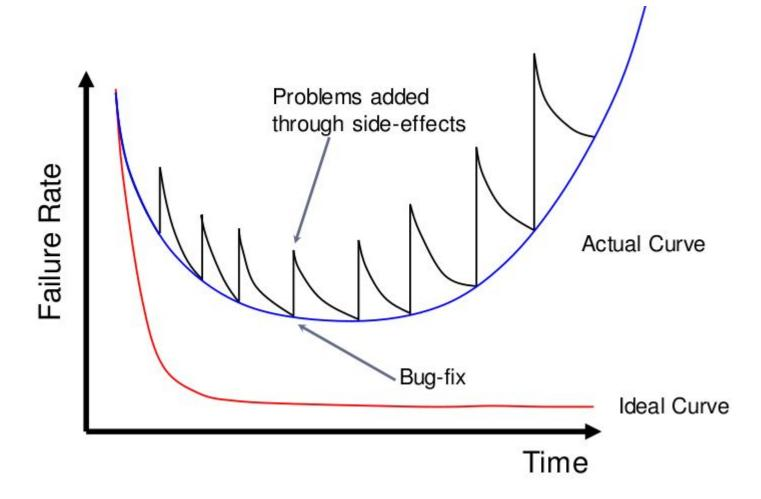
#### **Hardware Failure**



### **Software Failure**



### **Software Failure**



# Prevailing Paradigm: Code and Fix

# Life Cycle of Software

Any product - software included - has a life cycle: a timeline that can be split into the required phases of existence.

Project Planningthe software lifecycle?Requirements DefinitionTestingSoftware DesignReleaseImplementationOperation/Maintenance

# **The Need for Planning**

#### Why do we get stuck in the code & fix loop?

We know the phases of the lifecycle. We know there are activities that must be performed:

• Specification, Design, Coding, Testing, Evolution

Lack structure and guidance:

- When are we done? When do we move on?
- Activities must be planned and modeled if they are to be managed.

# **Asking Questions**

#### **Development begins by asking questions.**

- 1. Why is the system being developed?
- 2. What will be done?
- 3. When will it be accomplished?
- 4. Who is responsible?
- 5. Where are they located within the organization?
- 6. How will the job be completed (technically and managerially)?
- 7. How much of each resource is needed?

# **Defining a Process**

**Process:** a flow of events that describes how something works.

- In our case defines a timeline of human activities required to build software.
- Structures who is doing what, when, and how.

# **Risk Management**

The principle task of a manager is to minimize (avoid or mitigate) risk.

- The "risk" in an activity is a measure of the uncertainty of the outcome of that activity.
  - Risk is related to the amount and quality of available information.
  - What are the risk factors? What will be their impact? How likely are they to arise?

# **Risk Management**

High-risk activities cause schedule and cost overruns.

# A visible process provides the means to track, assess, and mitigate risk.

Processes provide quality and predictability by removing risk.

# **Typical Engineered Systems**

#### What do these have in common?



# **Engineering Process Model**

#### Set of sequential, discrete phases:

- Specification
  - Set out the requirements and
    - constraints.
- Design
  - Produce a paper model of the system.
- Manufacture
  - Build the system.

• Test

• Check the system

meets the specifications.

- Install
  - Deliver the system to the customer.
- Maintain
  - Repair faults over time.

# **Software Process Models**

# Why is software different from other engineered products?

- Specifications are often incomplete and anomalous (complex functionality, intangibility)
- Blurred distinction between specification, design, and manufacture phases.
- No physical realization of the system for testing.
- Software does not wear out.

# There is no one-size-fits-all software process.

# **Code and Fix Model**

- Short, interleaved specification and design phases.
- Interleaved implementation, testing, and maintenance phases.

# Applicability

- Useful for small, simple projects.
- Allows faster time-tomarket.

# **Potential Problems**

- Quality
- Maintainability

# **Some Other Process Models**

- Waterfall Model
  - Separate and distinct phases of specification and development.
- Evolutionary Development
  - Specification and development are interleaved in evolving series of prototype builds.
- Spiral Model
  - Based on cycles where you identify objectives, alternatives, and constraints.
- Incremental Development
  - Deliver your system in small, planned increments (one Ο working feature per release). CSCE 740 - Fall 2015 19

Gregory Gay

# **Choosing a Process - Characteristics**

#### What are characteristics of a good process?

- Understandability
  - Is the process defined and understandable?
- Visibility
  - Is the progress of the process externally visible?
- Supportability
  - Can the process be supported by tools?
- Acceptability
  - Is the process acceptable to those involved in it?

# **Process Characteristics**

#### • Reliability

- Are process errors discovered before resulting in product errors?
- Robustness
  - Can the process continue in spite of unexpected problems?

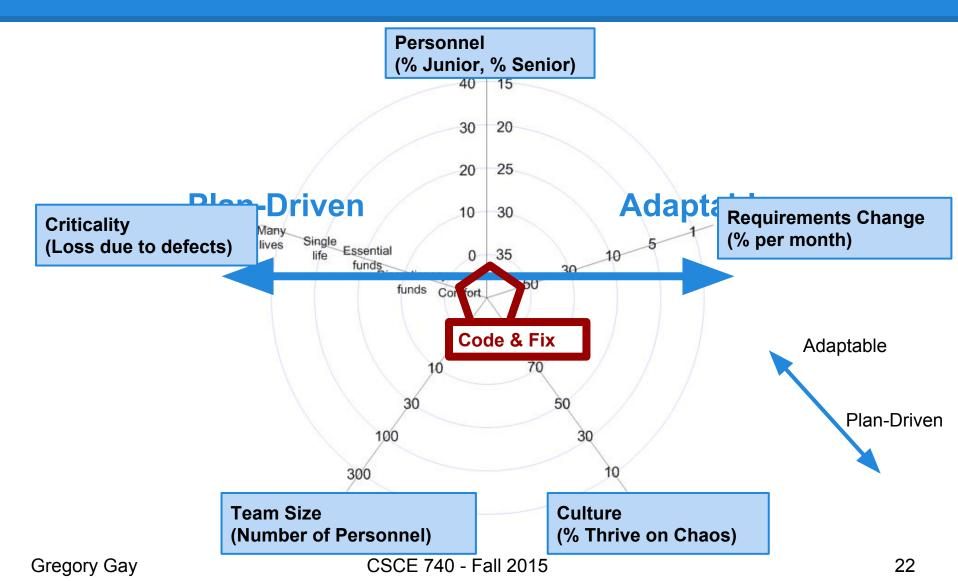
#### Maintainability

Can the process evolve to meet organizational needs?

#### • Rapidity

• How fast can the system be produced?

# **Considering Developmental Factors**



# **Risk Identification**

#### What are some risk factors to consider?

- Technical Requirements
  - Are the requirements stable?
- Design
  - Does the design depend on unrealistic assumptions?

#### • Schedule

• Do we depend on the completion of other projects?

#### • Budget

• How reliable are the cost estimates?

# **Risk Identification**

#### What are some risk factors to consider?

- Quality
  - Are quality considerations built into the design?
- Work Environment
  - Do people cooperate and communicate?
- Staff
  - Are we understaffed? Experience? Contractors?
- Customer
  - Does the customer have realistic expectations?

# **Understanding Risk**

#### **Quantify the impact of risk factors:**

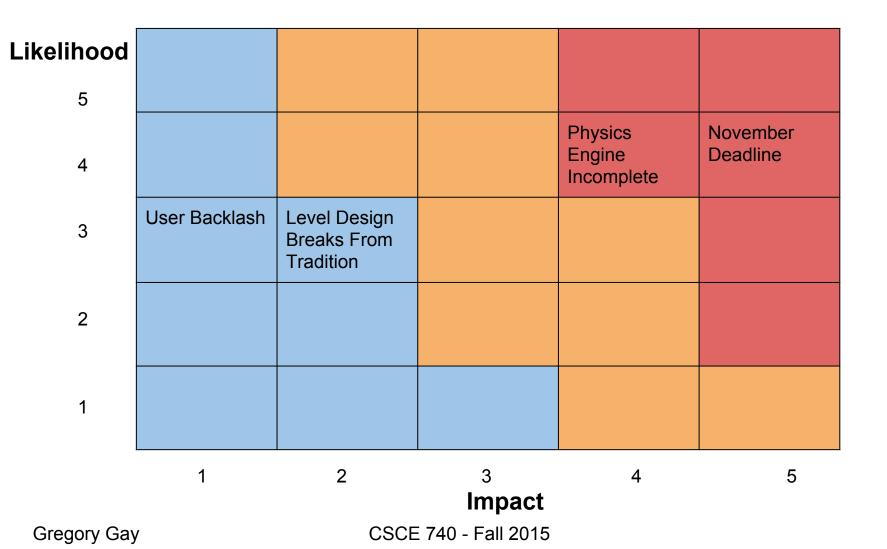
- What are the risk factors?
- When will they occur?
- (Ranked from 1 -Very Low to 5 Very High)
  - How likely are they to occur?
  - What is their impact?
  - How difficult are they to detect?

# **Risk Factor Example**

#### Nintendo has hired us to build Super Mario Bros 26. What are some of the risk factors?

Risk Factor	Likelihood	Impact	Phase
Level Design Breaks From Tradition	3	2	Design
Licensed Physics Engine Must Be Completed	4	4	Implementation
Client Requires November Release	4	5	All pre-release phases
User Backlash	3	1	Post-Release

# **Risk Severity Matrix**



# **Dealing With Risk**

#### How can you deal with risk?

- Mitigate risk
  - Reduce the likelihood or impact of an event.

#### • Avoid risk

• Change the plan to eliminate the risk entirely.

#### • Transfer risk

• Employ an external firm on a fixed-price contract.

#### • Accept risk

• Take a chance that a risk will not occur.

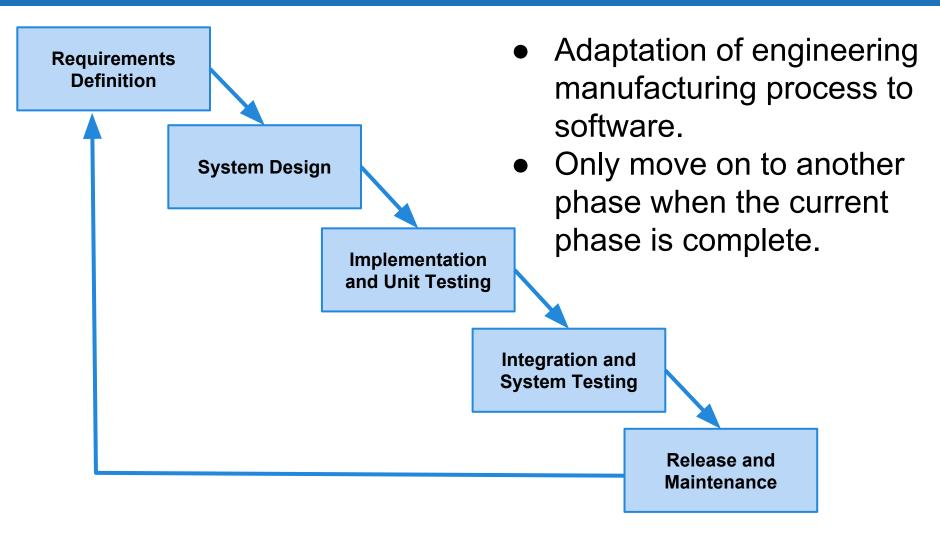
# **Choosing a Process**

#### How do we choose a process?

- Consider project characteristics.
- Consider project risks and how they can be mitigated.
- Determine the degree of rigor required.
- Define a task set for each activity.
  - Task set = {engineering tasks, work products that will be produced, quality assurance, schedule of project milestones}

# **The Waterfall Model**

# **The Waterfall Model**



# **The Waterfall Model**



- Spending more time on earlier phases prevents problems from being discovered later.
- Brings discipline and structure.
- Clear understanding of project progress.
- Places emphasis on documentation.

# Waterfall Model Task Set

Activity	Output Document
Requirements Analysis	Feasibility Study
Requirements Definition	Requirements Document
System Specification	Functionality specification, acceptance test plan, draft of user manual
Architectural, Interface, and Detailed Design	Architectural, Interface, and Detailed Design Specifications. System, Integration, and Unit test plans
Coding	Source Code
Unit, Module, Integration, and System Testing	Testing Reports
Acceptance Testing	Final system and documentation

# **Applicability**

#### What type of projects should use Waterfall?

- Projects where the requirements are stable.
- Projects where the impact of failure is severe.
- Projects with high turnover or inexperienced developers.

# **Problems**

#### What are the problems with Waterfall?

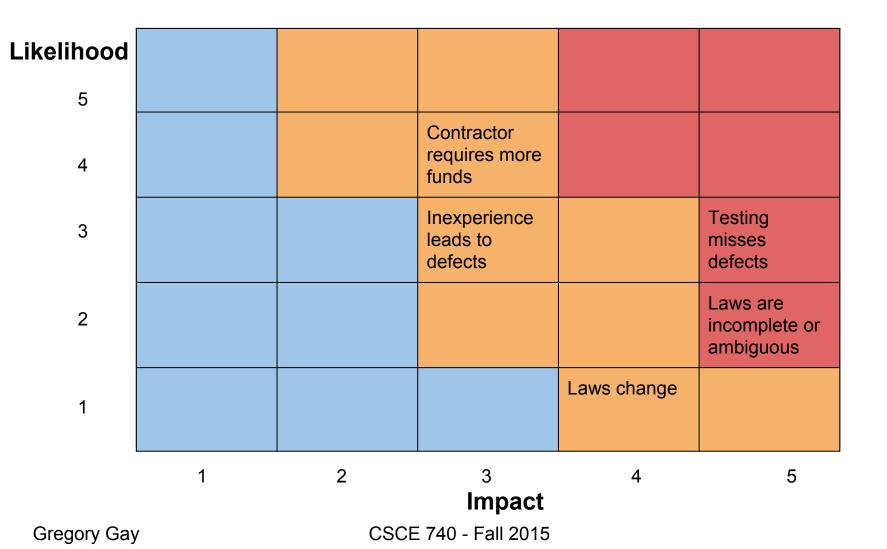
- Hard to know when you are done with a phase.
- Inflexible model that does not accommodate change.
- Hard to respond to unexpected risk.
- You rarely know your requirements that early.
- Implementation details often emerge only during implementation.

# Activity

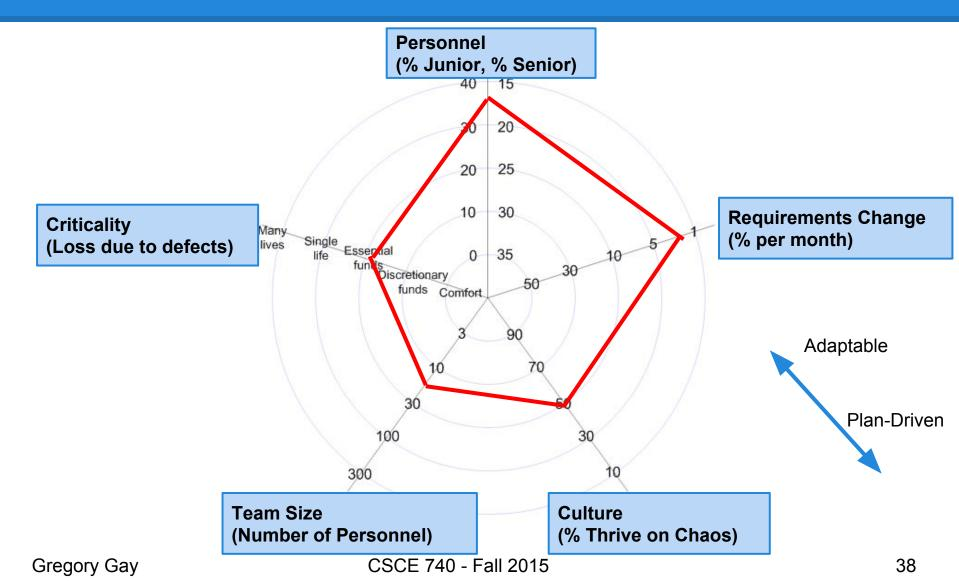
You are involved in the development of a new software product. The product is an insurance application intended to determine what insurance products a potential customer is eligible for. The eligibility requirements are captured in various laws and regulations. You have a team of 15 developers, about 33% of which were newly hired for this project. Half of the team members have experience with projects that required adaptability. Your organization has hired a contractor to perform all levels of testing - the contractor has retained the ability to request additional funds to license additional testing tools.

Your organization has chosen the waterfall model as their development process. The product will be long-lived and good documentation is a must. In addition, the existing laws and regulations were thought to constitute a good start for the requirements of the project.

# **Activity - Risk Severity Matrix**



# **Activity - Developmental Factors**



# We Have Learned

- What is a process
- How we choose a process:
  - Desired Qualities
  - Organizational Factors
  - Risk Mitigation Potential
- The Waterfall Model
  - Separate and distinct phases of specification and development.

# **Next Time**

- More processes
- Plan your team selection!
- Reading:
  - Paper: Embracing Change with Extreme Programming (on Moodle)